

# **LOW VELOCITY CENTER MOUNT UNIT COOLER**

Small to Medium Walk-In







### **Features**

Low Velocity Center Mount Unit Coolers mount flush to the ceiling to provide extra storage space. Units are ideal for florist boxes; produce storage; meat cutting, holding and packing rooms; and similar applications. Features include two-way air flow to provide for even circulation and temperature, easy serviceability, usability with multiple refrigerants, and are available in air and electric defrost models.

#### SI7FS

There are a wide array of sizes available with capacities ranging from 4,300 to 32,500 BTUH at a 10°TD. One through five fan models are available with air flow spanning a range of 632 to 3,160 CFM.

#### **HOUSING**

The embossed aluminum casing is lightweight yet durable. Each fan section is baffled to prevent short cycling of the discharge air. The units are designed to mount flush to the ceiling and are compliant with NSF requirements. Top pan contains 3/8" mounting holes to simplify installation. The housing is sloped to provide more efficient condensate draining. An uniquely shaped control access cover allows for easy access for service in confined spaces.

#### COIL

Copper hairpins consist of high efficiency 3/8" enhanced copper tubes which are staggered and mechanically expanded into corrugated aluminum fins achieving maximum heat transfer while reducing refrigerant charge. Die formed fin collars provide even fin spacing. Medium temperature models are available with 6 fins per inch (FPI). Sweat connections are standard on all models.

#### **FANS**

Aluminum 12" fans are balanced to provide vibrationfree operation. Improved black plastic fan guard design and deep draw venturi achieve optimal air pattern. Fan motors and blades can be easily accessed by removing the fan guard.

### **MOTORS**

Standard models feature highly efficient Electronically Commutated (EC) motors that can be field or factory wired for dual speed. Dual Speed EC motors are available for 115V or 208/230V and are compliant with California Title 24 regulations. All motors include thermal overload protection.

#### ELECTRICAL

Available for 115V, and 208/230V. All components are factory wired to terminal strips and are UL and cUL listed.

#### **AIR DEFROST**

Air Defrost models (RV6A) are designed for use in coolers down to 35°F.

#### **ELECTRIC DEFROST**

Electric Defrost models (RV6E) are designed for use in coolers and freezers down to 28°F.

### **Optional Features**

- EcoNet® Enabled Controller¹ factory-installed
- EcoNet® Command Center (loose)
- Thermostat Mechanical or Electric (mounted or loose)
- Thermostatic Expansion Valve (mounted or loose)
- Electronic Expansion Valve (mounted or loose)
- Liquid Line Solenoid Valve (mounted or loose)
- Insulated Drain Pan
- Painted Cabinet (White or Black)
- Coated Cabinet
- Stainless Steel Cabinet
- Coated Coil (Russproof, Heresite Bronz-Glow, or Electrofin®)
- Heat Exchanger (loose)

#### Notes

 EcoNet Control Package includes: EEV; suction pressure transducer; suction, entering air coil temp. thermistors; local on-board two-row LCD display and push-button adjustments. (Controller replaces TXV, liquid line solenoid valve, room thermostat, defrost termination and fan delay, and time clock.)

### MODEL NUMBER NOMENCLATURE

#### **CONFIGURABLE BASE MODEL**

R	V	6	Α	043	Α	D	Α
Brand	Style	Fins Per Inch	Defrost Type	BTUH in Hundreds	Unit Voltage^	Motor Type	Revision
R - Russell	V - Low Velocity Center Mount	6 FPI	A - Air E - Electric		A - 115/1/60 D - 208-230/1/60	E - Single Speed EC D - Dual Speed EC	

#### Note

<sup>^ 50</sup> Hz available. Contact Factory for additional information.

# **UNIT COOLER**

### **Highlighted Features and Options**



#### **FANS AND HOUSING**

- Extra low height mounts flush to ceiling
- Two-way air flow for even air circulation and consistent temperature
- 12" aluminum fans are balanced for vibration-free operation
- High efficiency fan guard design and deep draw venturi provide optimal air flow
- Easy access to fan motors
- Sloped housing for efficient condensate draining
- UL and NSF approved



### **COILS AND DEFROST HEATERS**

- Available in 6 FPI
- Electric defrost heaters are mounted on the air intake coil face to provide optimal performance and are easily accessible by removing the venturi panel
- Independent defrost termination on each coil slab for efficient defrosting
- Independent drain pan per coil

### **ECONET ENABLED UNIT COOLERS (Optional)**

Developed in conjunction with Rheem Manufacturing specifically for walk-in coolers and freezers — it builds on the reliability and efficiency of Rheem's EcoNet technology.







- Saves energy in refrigeration systems through precise superheat and space temperature control, fan cycling, and controlling how often the system goes into defrost based on compressor runtime
  - Eliminates unnecessary defrosts
  - Maximizes energy efficiency with less compressor runtime
  - Reduces fan speed to 50% during off cycle for energy savings
- Can be used with a condensing unit in single and multiple evaporator installations as a group
- Optional EcoNet Command Center with intuitive graphical interface controls up to 32 devices (including the Command Center) through one display, provides continuous communication between system components, and the remote mount display allows for EcoNet Enabled Unit Coolers to be programmed, monitored and troubleshot outside of the space being cooled

### **ELECTRICAL AND PIPING**





Unit shown with EcoNet option installed

- Unique design of control access cover allows for service in confined spaces
- Ample room in electrical and piping compartments for easy access

### **Performance and Electrical Data - Air Defrost Models**

		BTUH Capacity @ 25°F S.T. & 10°FTD		No.			an Motor - 1 Phase	MCA		MOPD	
	Model Number	Number R407A/		CFM	of Fans	_	and Dual C Motors⁺		<i>5,</i>		
		K4U4A	404A R448A/ R449A/B^		Talls	115V	208-230V	115V	208- 230V	115V	208- 230V
	RV6A043**A	4,300	5,100	654	1	0.8	0.5	15.0	15.0	20.0	20.0
	RV6A053**A	5,300	6,300	632	1	0.8	0.5	15.0	15.0	20.0	20.0
	RV6A085**A	8,500	10,100	1,308	2	1.6	1.0	15.0	15.0	20.0	20.0
	RV6A106**A	10,600	12,600	1,264	2	1.6	1.0	15.0	15.0	20.0	20.0
6 FPI	RV6A129**A	12,900	15,300	1,962	3	2.4	1.5	15.0	15.0	20.0	20.0
	RV6A158**A	15,800	18,800	1,896	3	2.4	1.5	15.0	15.0	20.0	20.0
	RV6A176**A	17,600	20,800	2,616	4	3.2	2.0	15.0	15.0	20.0	20.0
	RV6A218**A	21,800	26,000	2,528	4	3.2	2.0	15.0	15.0	20.0	20.0
	RV6A271**A	27,100	32,500	3,160	5	4.0	2.5	15.0	15.0	20.0	20.0

### **Performance and Electrical Data - Electric Defrost Models**

		BTUH Capacity @ 25°F S.T. & 10°FTD				208-230V/1					
	Model Number	D4074/		CFM	No. of Fans	Single and Dual Speed EC Motors <sup>†</sup>	MCA		MOPD		
			R449A/B^			Total Fan Motor AMPS	Base Model	EcoNet Enabled	Base Model	EcoNet Enabled	
	RV6E043D*A	4,300	5,100	654	1	0.5	15.0	15.0	20.0	20.0	
	RV6E053D*A	5,300	6,300	632	1	0.5	15.0	15.0	20.0	20.0	
	RV6E085D*A	8,500	10,100	1,308	2	1.0	15.0	15.0	20.0	20.0	
	RV6E106D*A	10,600	12,600	1,264	2	1.0	15.0	15.0	20.0	20.0	
6 FPI	RV6E129D*A	12,900	15,300	1,962	3	1.5	15.0	15.0	20.0	20.0	
	RV6E158D*A	15,800	18,800	1,896	3	1.5	15.0	15.0	20.0	20.0	
	RV6E176D*A	17,600	20,800	2,616	4	2.0	15.0	15.0	20.0	20.0	
	RV6E218D*A	21,800	26,000	2,528	4	2.0	15.0	15.0	20.0	20.0	
	RV6E271D*A	27,100	32,500	3,160	5	2.5	15.0	15.0	20.0	20.0	

	Model Number	Heater Amps	Heater Watts	
	RV6E043D*A	2.6	600	
	RV6E053D*A	2.6	600	
	RV6E085D*A	5.2	1,200	
	RV6E106D*A	5.2	1,200	
6 FPI	RV6E129D*A	7.8	1,800	
	RV6E158D*A	7.8	1,800	
	RV6E176D*A	7.8	1,800	
	RV6E218D*A	10.4	2,400	
	RV6E271D*A	13.0	3,000	

Consult Factory for 50Hz Operation

- \* Each asterisk represents a variable character based on voltage and motor ordered. See page 2 for nomenclature.
- Standard rating based on R407A refrigerant with 100°F liquid temperature. Consult factory for other conditions.
- † These Electronically Commutated (EC) Motors are not available for 460V. EC Motors can be field or factory wired for dual-speed operation. Dual-speed EC motors are compliant with California Title 24 regulations.

Energy Independence and Security Act of 2007 specifies that walk-in coolers and freezers under 3,000 square feet that are manufactured after January 1, 2009 shall have evaporators with EC motors when they are single phase, less than 460 volt and less than 1 HP.

# **UNIT COOLER**

### **Distributor Nozzle - All Models**

I	Model Number			Part Numbers							
I	Air Defrost	Electric	Nozzle Ter	@ Liq. np.	TXV^ @ I	EEV (	Number of Circuits				
ı	Detrost	Defrost	50°F	100°F	50°F	100°F	50°F	100°F	Circuits		

#### **R404A**

	RV6A043**A	RV6E043D*A	L, #1/6	L, #1/2	SBFSE-AA-C	SBFSE-AA-C	SER-AA	SER-A	2
	RV6A053**A	RV6E053D*A	L, #1/6	L, #1/2	SBFSE-AA-C	SBFSE-AA-C	SER-AA	SER-A	2
	RV6A085**A	RV6E085D*A	L, #1/4	L, #3/4	SBFSE-A-C	SBFSE-A-C	SER-A	SER-B	2
	RV6A106**A	RV6E106D*A	L, #1/3	L, #1	SBFSE-A-C	SBFSE-A-C	SER-A	SER-B	4
6 FPI	RV6A129**A	RV6E129D*A	L, #1/2	L, #1-1/2	SBFSE-A-C	SBFSE-B-C	SER-B	SER-B	6
•••	RV6A158**A	RV6E158D*A	L, #1/2	L, #1-1/2	SBFSE-A-C	SBFSE-B-C	SER-B	SER-B	6
	RV6A176**A	RV6E176D*A	L, #3/4	L, #2	SBFSE-A-C	SBFSE-B-C	SER-B	SER-C	6
	RV6A218**A	RV6E218D*A	L, #3/4	L, #2	SBFSE-B-C	SBFSE-C-C	SER-B	SER-C	8
	RV6A271**A	RV6E271D*A	G, #1	G, #2-1/2	SBFSE-B-C	SBFSE-C-C	SER-C	SER-C	12

#### R407A/ R448A/ R449A/B<sup>†</sup>

	RV6A043**A	RV6E043D*A	L, #1/6	L, #1/2	SBFDE-AAA-C	SBFDE-AA-C	SER-AA	SER-AA	2
	RV6A053**A	RV6E053D*A	L, #1/4	L, #1/2	SBFDE-AA-C	SBFDE-AA-C	SER-AA	SER-A	2
	RV6A085**A	RV6E085D*A	L, #1/3	L, #3/4	SBFDE-AA-C	SBFDE-A-C	SER-A	SER-A	2
	RV6A106**A	RV6E106D*A	L, #1/2	L, #1	SBFDE-A-C	SBFDE-A-C	SER-A	SER-B	4
6 FPI	RV6A129**A	RV6E129D*A	L, #1/2	L, #1-1/2	SBFDE-A-C	SBFDE-A-C	SER-A	SER-B	6
	RV6A158**A	RV6E158D*A	L, #3/4	L, #1-1/2	SBFDE-A-C	SBFDE-B-C	SER-B	SER-B	6
	RV6A176**A	RV6E176D*A	L, #3/4	L, #2	SBFDE-A-C	SBFDE-B-C	SER-B	SER-B	6
	RV6A218**A	RV6E218D*A	L, #1	L, #2	SBFDE-B-C	SBFDE-B-C	SER-B	SER-C	8
	RV6A271**A	RV6E271D*A	G, #1	G, #2-1/2	SBFDE-B-C	SBFDE-C-C	SER-C	SER-C	12

Distributor lines are 3/16" diameter and 14" long. Distributor connection size is 1/2" for electric defrost models with "L" nozzle and 7/8" for models with "G" nozzle.

- \* Each asterisk represents a variable character based on voltage and motor ordered. See page 2 for nomenclature.
- Single feed circuit coils do not get a distributor/nozzle.
- ^ TXV selections are based on +25°F suction temp., 8°F to 12°F evaporatorTD. Contact factory for operating conditions outside of this range.
- † SBFDE expansion valves are compatible with R407A, R448A and R449A/B. For other valves, follow manufacturers selection guidelines.

If unit is not configured with a factory installed TXV, unit with include shipped-loose nozzles sized for 100°F liquid temperature.







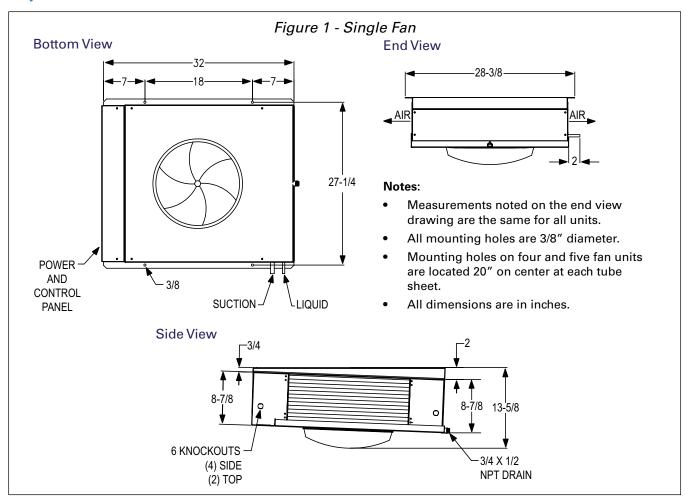
**Applications** 

### **Specifications**

	Model Number		TXV <sup>†</sup> Connectio			No. of Hanger	Dimensions (Inches)				Approx. Weight (Lbs.)	
	Air Defrost	Electric Defrost	Туре	Liquid Line <sup>1</sup>	Suction	Slot Locations	Length	Width	Height	Figure	Net	Ship
	RV6A043**A	RV6E043D*A	EXT	3/8	5/8	2	32	28-3/8	13-3/4	1	60	195
	RV6A053**A	RV6E053D*A	EXT	3/8	5/8	2	32	28-3/8	13-3/4	1	60	195
	RV6A085**A	RV6E085D*A	EXT	3/8	5/8	3	52	28-3/8	13-3/4	2	80	215
	RV6A106**A	RV6E106D*A	EXT	3/8	5/8	3	52	28-3/8	13-3/4	2	80	215
6 FPI	RV6A129**A	RV6E129D*A	EXT	3/8	7/8	4	72	28-3/8	13-3/4	3	100	235
	RV6A158**A	RV6E158D*A	EXT	3/8	7/8	4	72	28-3/8	13-3/4	3	100	235
	RV6A176**A	RV6E176D*A	EXT	3/8	7/8	5	92	28-3/8	13-3/4	4	125	285
	RV6A218**A	RV6E218D*A	EXT	3/8	7/8	5	92	28-3/8	13-3/4	4	125	285
	RV6A271**A	RV6E271D*A	EXT	3/8	1-1/8	6	112	28-3/8	13-3/4	5	155	340

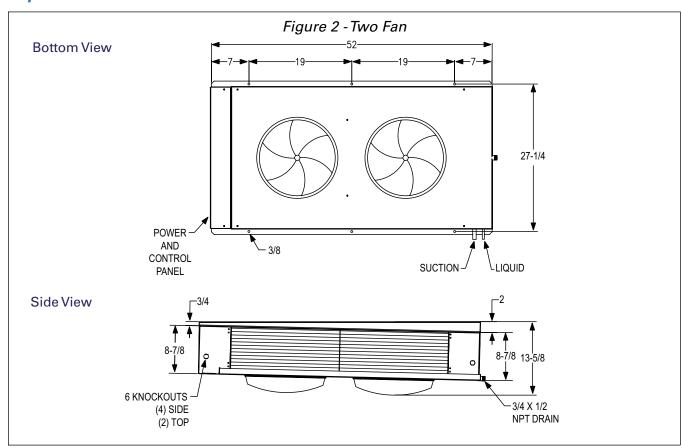
- \* Each asterisk represents a variable character based on voltage and motor ordered. See page 2 for nomenclature.
- † Externally equalized.
- 1 For units with mounted TXV components. See Nozzle/TXV table for distributor connection size when TXV is field installed.

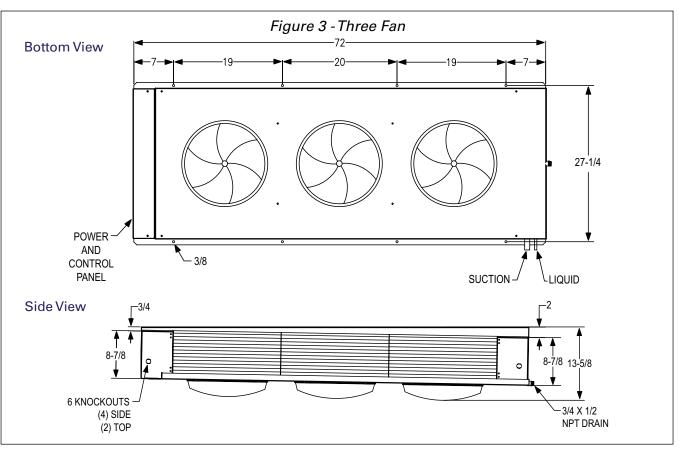
# **Physical Dimensions**



# **UNIT COOLER**

# **Physical Dimensions**





# **Physical Dimensions**

